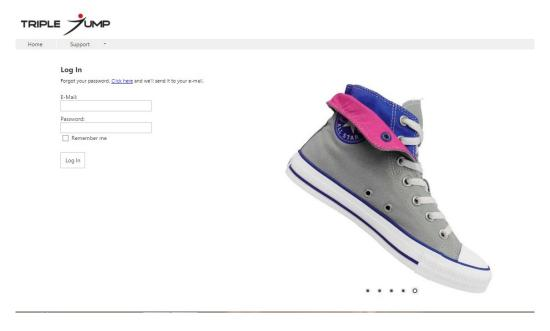
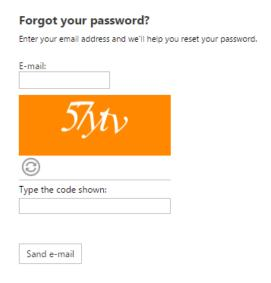
User manual for Triple Jump ordering

To access the application, it is necessary to enter your e-mail address and password. Then click on Log In button(Picture 1).



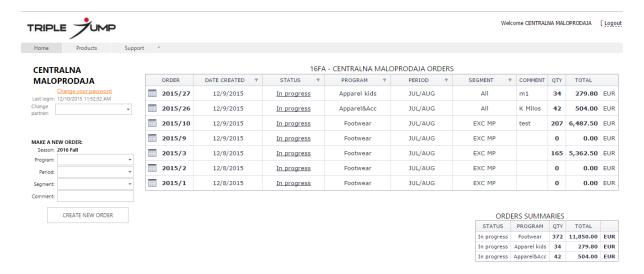
Picture 1

If you have forgotten your password you need to click on the Click here, above the field for entering e-mail address. Then enter your e-mail address and the code that is displayed, click on Send e-mail button (Picture 2).



Picture 2

If you want to create a new order, select the period, segment and if you want you could enter a comment, after that click on the Create new order (Picture 3).

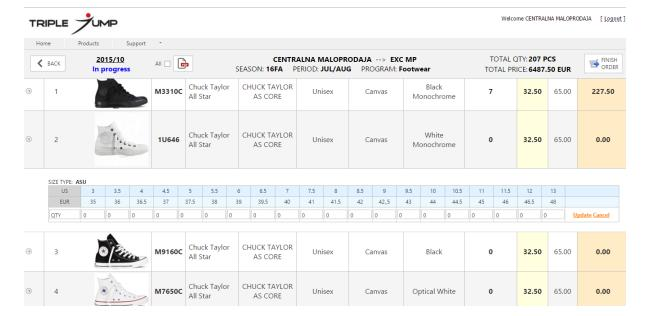


Picture 3

To view the contents, click on the icon next to the numbers in the column order (Picture 4). To choose size and quantity you need to click on the arrow, next to the product picture. When you have finished entering, click on Update and then on Finish order button, confirm your order (Picture 5 and 6).



Picture 4



Picture 5

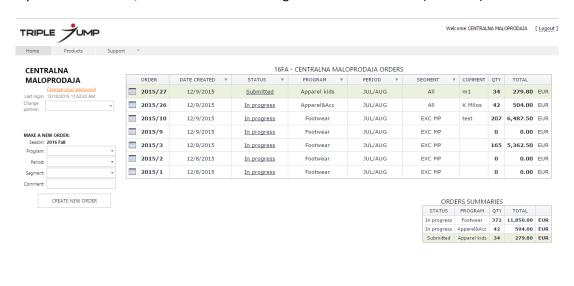
Are you sure you want to finish this order?





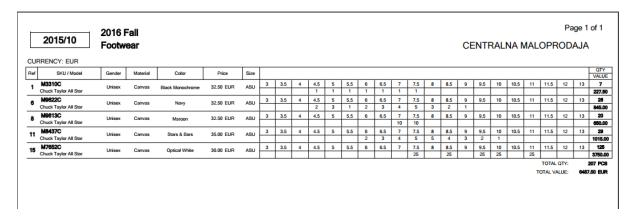
Picture 6

When your order is done, Status column will change the color and status (Picture 6).



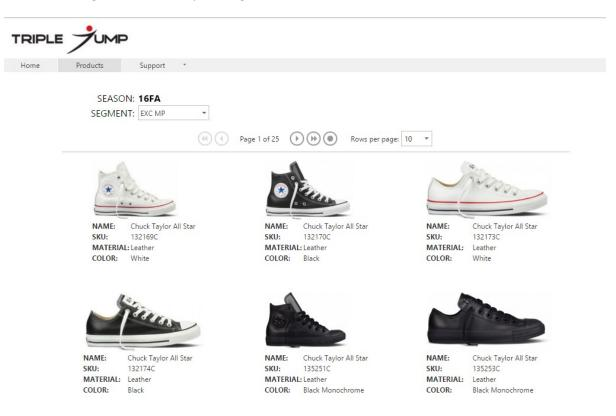
Picture 6

You can also see your order as a PDF report, you just have to click on PDF icon (Picture 7).



Picture 7

Product catalogue is available by clicking on the tab Products (Picture 8).



Picture 8